

BOARD OF DIRECTORS

METROPOLITAN ATLANTA RAPID TRANSIT AUTHORITY

OPERATIONS AND SAFETY COMMITTEE

THURSDAY, JUNE 22, 2023

ATLANTA, GEORGIA

MEETING MINUTES

1. CALL TO ORDER AND ROLL CALL

Committee Chair Pond called the meeting to order at 11:38 A.M.

Board Members William Floyd, Vice-Chair

Present: Roderick Frierson

Freda Hardage Jennifer Ide Sagirah Jones Al Pond, Chair Kathryn Powers

Rita Scott

Board Members

Absent: Stacy Blakely
James Durrett

Russell McMurry
Jannine Miller
Jacob Tzegaegbe
Valencia Williamson
Thomas Worthy

Staff Members Present: Collie Greenwood

Rhonda Allen Peter Andrews Luz Borrero

Deputy Chief Davenport

Ralph McKinney Carrie Rocha Raj Srinath George Wright Also in Attendance: Justice Leah Ward Sears, Phyllis Bryant, Kenya Hammond, Stephanie

Fisher, Shannon Ford, Gena Major, Paula Nash, and David Wickert

(AJC).

2. APPROVAL OF THE MINUTES

Approval of the May 25, 2023, Operations and Safety Committee Minutes

Approval of the May 25, 2023, Operations and Safety Committee Minutes. On a motion by Board Member Hardage, seconded by Board Member Floyd, the motion passed by a vote of 7 to 0 with 1 member abstaining and 8 members present.

3. RESOLUTIONS

Resolution Authorizing the Award of a Contract for Office Furniture, RFPP P50306 utilizing the Federal General Services Administration (GSA) Contract

Approval of the Resolution Authorizing the Award of a Contract for Office Furniture, RFPP P50306 utilizing the Federal General Services Administration (GSA) Contract. On a motion by Board Member Powers, seconded by Board Member Hardage, the resolution passed by a vote of 8 to 0 with 8 members present.

Resolution Authorizing the Award of a Contract for Automated External Defibrillators, IFB B50276

Approval of the Resolution Authorizing the Award of a Contract for Automated External Defibrillators, IFB B50276. On a motion by Board Member Floyd, seconded by Board Member Hardage, the resolution passed by a vote of 8 to 0 with 8 members present.

4. BRIEFING

Gena Major presented the Committee with a briefing on MARTAs Bus Collisions.

5. OTHER MATTERS

a. FY23 April Key Performance Indicators (Informational Only)

Respectfully submitted,

Tyrene L. Huff

Assistant Secretary to the Board

Tyrene L. Haff

YouTube link: https://youtube.com/live/eQHom5-CFeM?feature=share

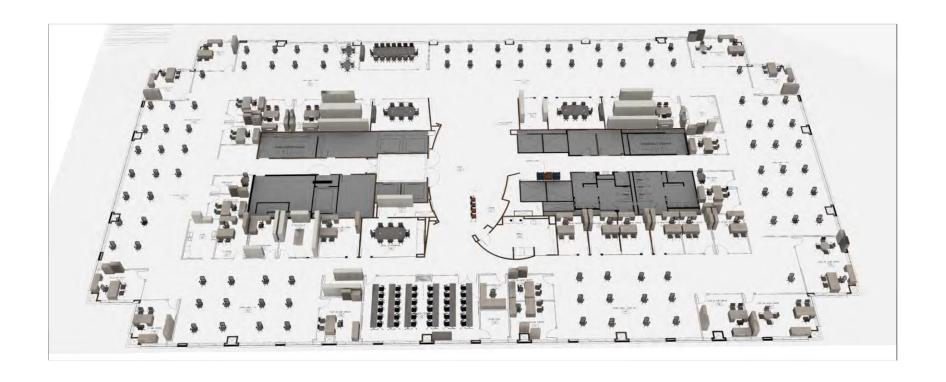


Resolution Authorizing the Award of a Contract for Office Furniture, RFPP P50306 utilizing the Federal General Services Administration (GSA) Contract

Operations & Safety Committee June 22, 2023

George WrightChief Operating Officer





Business Purpose

Consolidate individual furniture purchases orders from multiple manufacturers and distributors under a single procurement utilizing an existing General Services Administration (GSA) agreement.



SOLICITATION SUMMARY

Consolidates Multiple Efforts

- HQ/Annex Relocation
 - Single CIP effort
- Lifecycle Replacements
 - Recurring effort Authority-wide
- Space Improvements
 - Multi-purpose areas





PRODUCT OVERVIEW































FINANCIAL CONSIDERATIONS

Contract: RFPP P50306

Vendor: Multiple

Award: Up to \$3,000,000.00

Term: One Year Base & One Option Year

No DBE Goal assigned and renewals to occur in accordance with Federal GSA schedule.



Thank You





marta \\\

Resolution Authorizing the Award of a Contract for Automated External Defibrillators (AEDs), IFB B50276

Operations & Safety Committee
June 22, 2023

Gena Major
Deputy Chief, Safety and Quality
Assurance



Automated External Defibrillators - AEDs

- Sudden cardiac arrest
- Analyze cardiac rhythm & determine if an electric shock is needed
- Currently have 118 AEDs
 - Stations
 - Police vehicles
 - Administrative & maintenance facilities





Contract Summary

- Zoll Fully-Automatic AEDs
 - Replace aged AEDS
 - Complete Police fleet
 - Stock
- Replacement cabinets, signs, batteries, pads
- Monthly inspections
- Database
- Medical oversight & return-to-service maintenance
- Cabinet / AED monitoring systems





Contract Term and Bids

- 1 year base with 4 option years
- Funded by local capital funds
- No DBE Goal
- Received 3 bids
 - AED Brands LLC
 - Thompson Safety LLC
 - US Imaging Inc.





Contract Award

AED Brands LLC


Year	Equipment Cost	Service Cost	Total Cost
Base Term	\$ 235,446.50	\$ 42,811.25	\$ 278,257.75
Option Year 1	\$ 62,444.50	\$ 42,811.25	\$ 105,255.75
Option Year 2	\$ 64,620.25	\$ 42,811.25	\$ 107,431.50
Option Year 3	\$ 75,049.05	\$ 47,261.25	\$ 122,310.30
Option Year 4	\$ 77,664.00	\$ 47,261.25	\$ 124,925.25
Total	\$ 515,224.30	\$ 222,956.25	\$ 738,180.55





Thank You







MARTA Bus Collisions Briefing

Operations and Safety Committee June 22, 2023

Gena Major
Deputy Chief of Safety & Quality Assurance

Introduction

- Bus Collision Data Trends
- Data to Information
- Information to Action





Bus Collision Data Trends

Pre-Pandemic vs Post Pandemic

Bus Collisions per 100K Miles measured as the number of collisions involving bus service per 100,000 miles.

Bus Collision Rate per 100K Miles

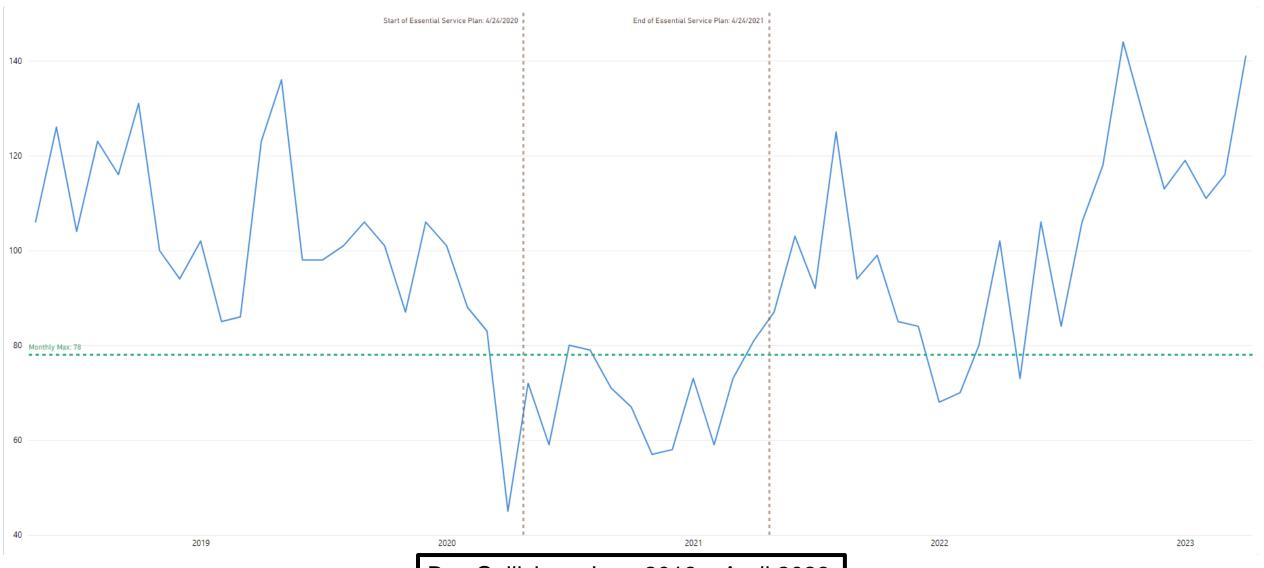
Definition: Measures the number of collisions involving bus service per 100,000 miles.



Performance (February 2023):

There were 5.51 bus collisions per 100,000 miles traveled in February 2023. This exceeded the target of 3.8 collision or fewer per 100,000 miles.





Bus Collisions June 2018 – April 2023



Collision Grading

The determination of the collision as being "preventable" vs. "non- preventable". The grade is recorded on the Collision Grade Form.

Preventable Collision

Any occurrence involving an Authority-owned vehicle, which results in property damage and/or personal injury, regardless of who was injured, what property was damaged, to what extent, or where it occurred, in which the authorized driver in question failed to do everything that could have reasonably been done to prevent it.

Non-Preventable Collision

Any occurrence of a collision in which everything that could have been reasonably done, including compliance with policies, procedures and known training materials was adhered to in order to prevent the collision, but the collision/incident still occurred.

40%

60%

Bus Collision Trends

July 1st, 2022 – April 30th, 2023

Total Collisions FYTD: 1180

Top 3 Collisions FYTD: 1044

Top 3 Bus Collision Types

Preventable & Non-Preventable FYTD

1. Sideswipes – 573/1180

2. Collisions with Fixed Objects – 348/1180

3. Rear Ends – 123/1180

Non-Preventable
Only
FYTD

1. Sideswipes – 466/1180

2. Rear Ends – 91/1180

3. Collisions with Fixed Objects – 81/1180

Preventable Only FYTD

Collisions with
 Fixed Objects –
 267/1180

2. Sideswipes – 107/1180

3. Rear Ends – 32/1180





Collision Profiles

Sideswipes Profile

Routes	110, 4	
Non-Preventable	Yes	
Time of Day	4:00 pm	
Day of Week	Monday & Friday	
Type of Sideswipe	Vehicle Pass on Left- Same Direction	

Rear Ended Profile

Route	115	
Non-Preventable	Yes	
Time of Day	5:00 pm	
Day of Week	Thursday	
Туре	Bus Ahead	

Collisions w/ Fixed Objects Profile

Route	95	
Preventable	Yes	
Time of Day	6:00 AM	
Day of Week	Monday	

Data to Information

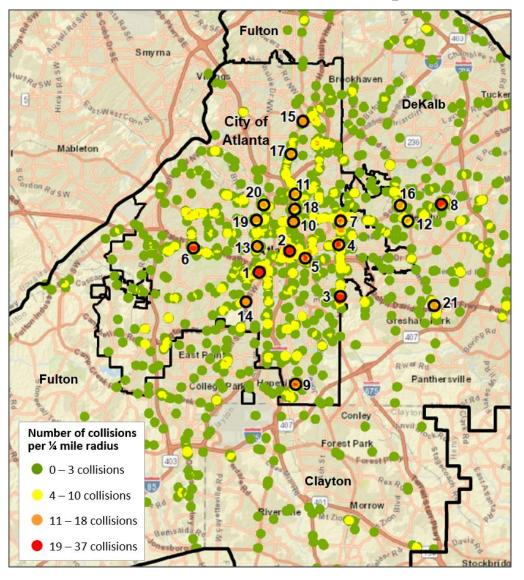
Collision Hotspots

- Top 21 Hotspots Heat Map
- Hotspot Characteristics





Bus Collision Heat Map



January 2022 to April 2023

- Top twenty-one (21) areas were identified with 11 or more bus collisions within a ¼ mile radius
- 17 were in the City of Atlanta
- 4 were outside the City of Atlanta in DeKalb county



Top 21 Collision Hotspots January 2022 to April 2023

Types of collisions associated with the 21 hotspots

Preventability	Collision Description	Collision Count	Avg Operator Service Yrs
Non- Preventable (179 Collisions)	Sideswipes	137	5.36
	Collision w/fixed object	24	5.99
	Rear Ends	7	2.76
	Other	11	-
Preventable (147 Collisions)	Collision w/fixed object	92	3.90
	Sideswipes	29	4.17
	Bus to Bus	14	4.26
	Rear Ends	6	3.74
	Other	6	-
Total Collisions		326	4.71

Service years associated with the 21 hotspots

Service Years	Count
0 < 1 year	95
1 < 3 years	62
3 < 5 years	52
5 < 10 years	75
10 < 20 years	27
> 20 years	10
*Not determined	5
Total	326

Hotspot #1 Characteristics

- West End Station
- Multiple Routes (Routes 71, 68, 58, 1, 58, 95, 81, 832, 899)
- Ralph David Abernathy Blvd/Joseph E Lowery Blvd/Oglethorpe Ave

Hotspot #2 Characteristics

- Five Points Station
- Multiple Routes (Routes 186, 55, 49, 42, 40, 26, 21, 816, 813)
- Alabama St/Forsyth St/Mitchell St/MLK Jr Dr

Hotspots #3 and #4 Characteristics

- Moreland Avenue/Inman Park Station
- Route 4
- Route 4 Spans Four of the Top 7 Hotspots (#3, #4, #5, #7)

Hotspot #5 Characteristics

- King Memorial Station
- Multiple Routes (107, 186, 809, 9, 32, 21, 4, 3)
- Memorial Drive/MLK Jr Dr



Top Collision Routes

Route 110 – Peachtree Road

Pictures of Route 110 Northbound @ Peachtree Road and Bolling Way



Pictures of Route 110 Northbound @ Peachtree Road and East Paces Ferry Rd




Route 110 Appears in 4 of the Top Hotspots




Top Collision Routes

Route 110 – Peachtree Road

Pictures of Route 110 Southbound @ Peachtree Road and Sardis Way



Rear view of Route 110 Southbound @ Peachtree St and Sardis Way






Top Collision Routes

Route 4 – Moreland Avenue

Moreland Ave SE @ Eastland Rd SE on Route 4. Northbound and Southbound





Bus Stop at the entrance of a business (traffic light behind the bus stop)





Route 4 Appears in 4 of the Top Hotspots

Back to Basics

- Hazard Identification Reporting Campaign
- Public Outreach Campaign with Jurisdiction Stakeholders
- "Give 'Em a Warning" Visibility Campaign



Safety Hazard Reporting Campaign

- Campaign Details
- Results of Campaign





Safety Hazard Reporting Campaign



Program Results

- Dates of Campaign:
 - ➤ September 2022 April 2023
- •49 Hazards were Reported and Mitigated
- 30 Operators Participated
- •\$4,750 Paid Out/15 Winners

Public Outreach Campaign with Jurisdictional Stakeholders

- Safety B4 Swipes
- Call to Action



"Give 'em A Warning"

- Visibility Campaign
- Bus Wraps



Mobile Eye Collision Avoidance System



- Real Time Alerts
- Actionable Data
- Pedestrian & Cyclist Blind Spot Detection



Thank You

